MAIN SPECIFICATIONS

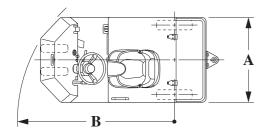
Model				CBT4	CBT6	CBTY4
	Operator Position			Sit-down	Sit-down	Stand-up
	Maximum Drawbar Pull	3-Minute Ratings	N (kg)	3,920(400)	4,410(450)	3,920(400)
	Towed Weight	60-Minute Ratings	kg	4,000	6,000	4,000
A	Overall Width		mm	965	965	965
B	Turning Radius (Outside)		mm	1,775	1,775	1,600
С	Overall Height mi			1,285	1,285	1,185
D	Overall Length	w/ Hitch	mm	2,020	2,020	1,755
D		w/o Hitch	mm	1,880	1,880	1,615
	Battery Voltage/Capacity (5-hour ratings)	STD	V/AH	48/210<216>	48/280<216>	48/160
		High	V/AH	48/280<305>	48/370<305>	48/250
	Electric Motor	Drive	kW	2.6	4.9	2.6
	Control Type			Transistor Chopper	Transistor Chopper	Transistor Chopper

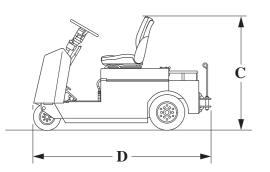
NOTE : < > for Roll-out type battery

The label on the side frame indicates the following things. T: towing, Y: stand-up type (without Y

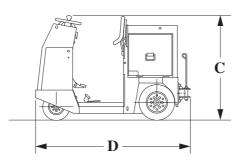
CBTY4

CBT4 / CBT6





R




The data in this brochure is determined based on our standard testing condition. The performance may vary depending on the actual specification and condition of the vehicle as well as the condition of the operating area. Availability and specifications depend on market and are subject to change without notice. Due to photography and printing, color of actual vehicle may vary from this brochure. Some photos have been computer-enhanced. Please consult your Toyota representative for details. Photographs may include optional equipment.

All rights reserved by Toyota Industries Corporation.



TOYOTA MATERIAL HANDLING INTERNATIONAL

CAT.CBT4·6/CBTY4(E)1606/S/Printed in Japan/No.711090E0/100

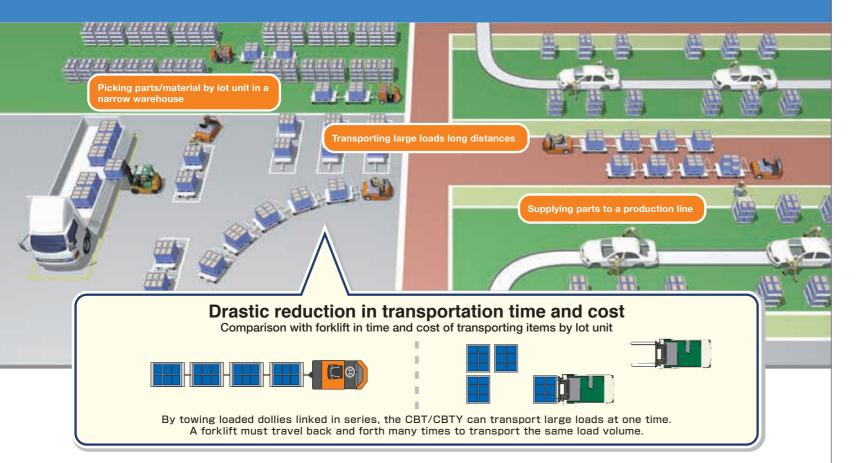


CBT(Y) 4.0 to 6.0 ton



If You Are Using Forklifts to Transport Materials...

Forklifts are widely used in various logistics situations, from material-handling to transportation. For economy and efficiency, however, forklifts are not the best choice for handling, picking or long-distance transportation of a wide variety of items in bulk or lot unit. Compact towing tractors CBT4/6 (sit-down type) and CBTY4 (stand-up type), which enable easy long-distance transportation of large quantities of materials and provide operator-friendly superior maneuverability and operability, are your powerful material-handling partners in horizontal transportation.



Superior Basic Performance

Compact yet powerful Small but powerful drive motor Models CBT4 and CBTY4 provide 2.6kW power, enabling easy transportation of large loads.



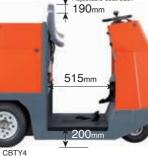
Small turning radius Compact body means small turning radius, enabling smooth travel in limited space.

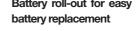


Turning radius CBT4/6 CBTY4 1,775mm 1,600mm











normal position

·With Return-to-Neutral Functions, once the OPS has activated, the drive motor will not run until the operator returns the direction selection lever and the accelerator pedal/lever to its neutral position.



Floor Switch or Seat Switch

·Headlamp is automatically turned off if the operator leaves towing tractor without turning them off.

·Seat Switch (CBT4/6) and Floor

Switch (CBTY4) with Work On Hour Meter is optionally available

